BIMECO/Bioscience Research Institute

The following is a guide to understanding the values determined using Limb Volumes Professional software.

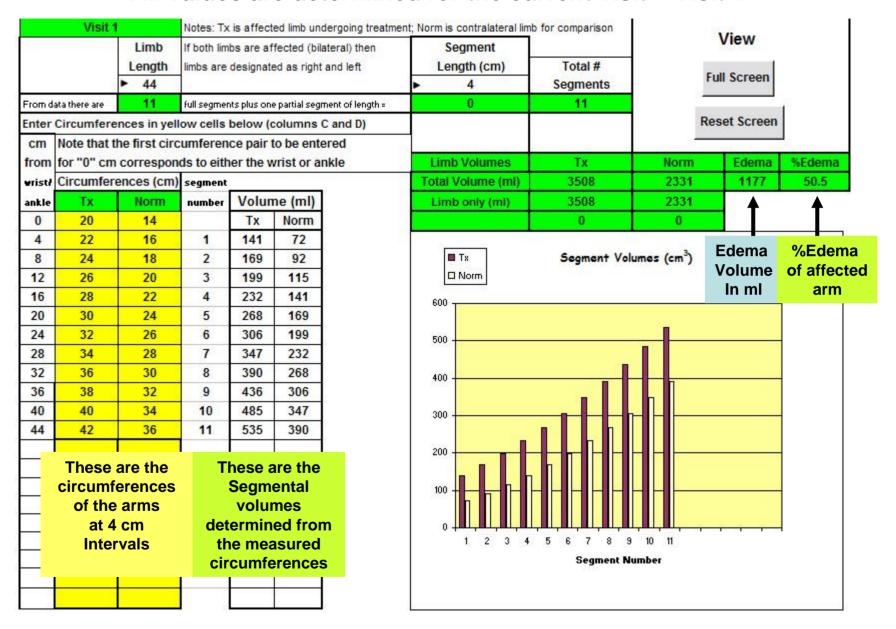
Three visits of a fake patient's data are shown with the various circumferences entered for a unilateral arm lymphedema case.

Volume and edema are shown for each visit and then in the last Page, the summary report including graphics is shown annotated. This report may be used directly or the data from it may be entered into any standard patient data system that you may be using.

If you have any questions please feel free to contact us at:

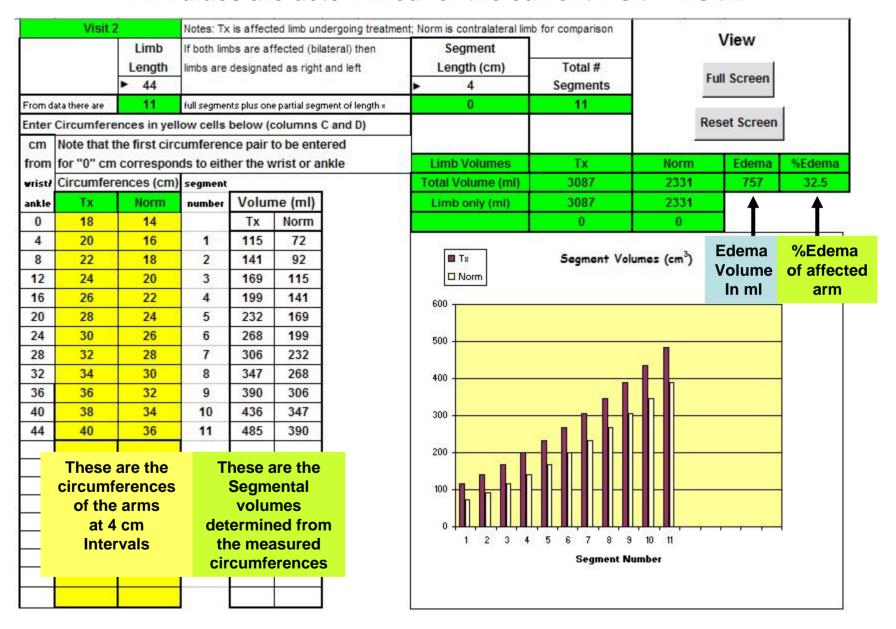
support@limbvolumes.org

All values are determined for the current visit = Visit 1



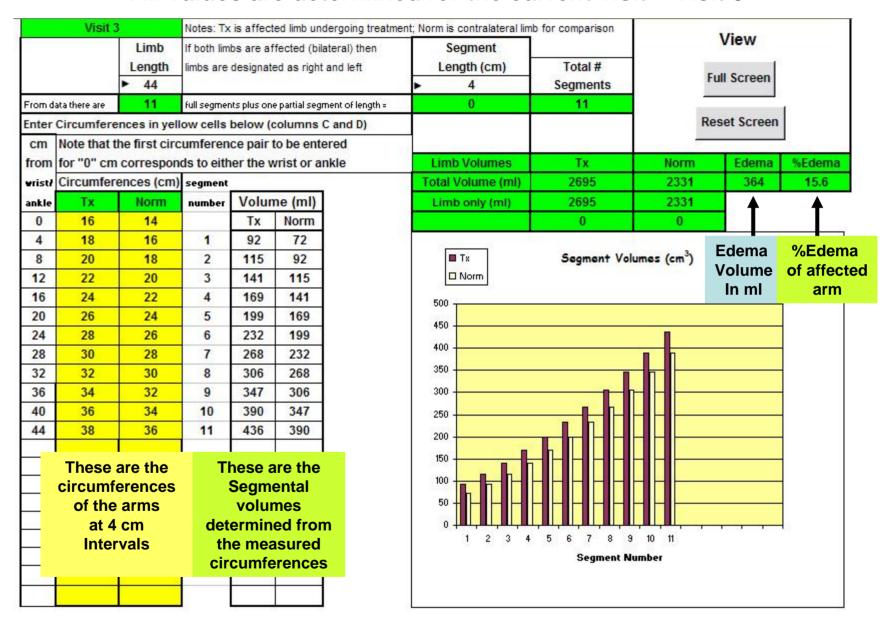
Note that in this example a 4 cm interval is used but you may choose to use any segmental interval

All values are determined for the current visit = Visit 2



Note that in this example a 4 cm interval is used but you may choose to use any segmental interval

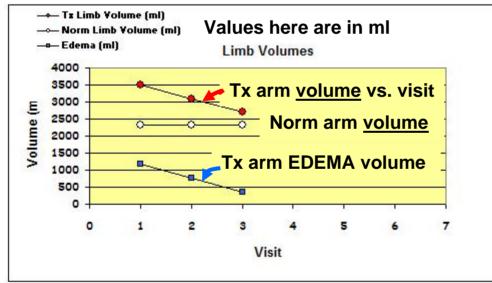
All values are determined for the current visit = Visit 3

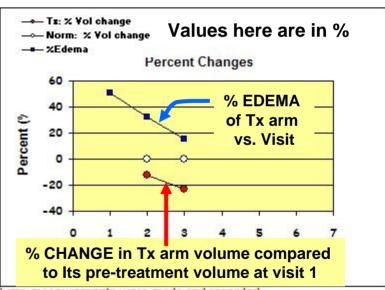


Note that in this example a 4 cm interval is used but you may choose to use any segmental interval

This is the report page that summarizes the progressive and the final treatment effects on volume and edema

| Patient Makebelive Patient | | | | | | | | ID 158-456-8897 | | | | Unilateral Upper Extremity | | 4/22/2005 16:46 |
|----------------------------|------|-------|-------|-------------------|--------------------------|---|----|-----------------|---|----|----|----------------------------|--------------|-----------------|
| Visit | 1 | 2 | 3 | 4 | 5 | 6 | 7 | 8 | 9 | 10 | 11 | 12 | F | |
| Tz Limb Yolume (ml) | 3508 | 3087 | 2695 | 0 | 0 | 0 | 0 | 0 | 0 | 0 | 0 | 0 | View | |
| Norm Limb Yolume (ml) | 2331 | 2331 | 2331 | 0 | 0 | 0 | 0 | 0 | 0 | 0 | 0 | 0 | No. Contract | |
| Edema (ml) | 1177 | 757 | 364.3 | | | - | 4. | | | | | | Full Screen | |
| %Edema | 50.5 | 32.5 | 15.6 | Ir | These are the calculated | | | | | | | | | |
| Tz: % Vol change | | -12.0 | -23.2 | volumes and edema | | | | | | | | | Reset Screen | |
| Norm: % Yol change | | 0.0 | 0.0 | | | | | | | L. | | | Reset screen | |





Note: In the above graphics, Visit refers to patient visits during which limb volume measurements were made and recorded

Note that this page can be printed and used directly as a physician report.